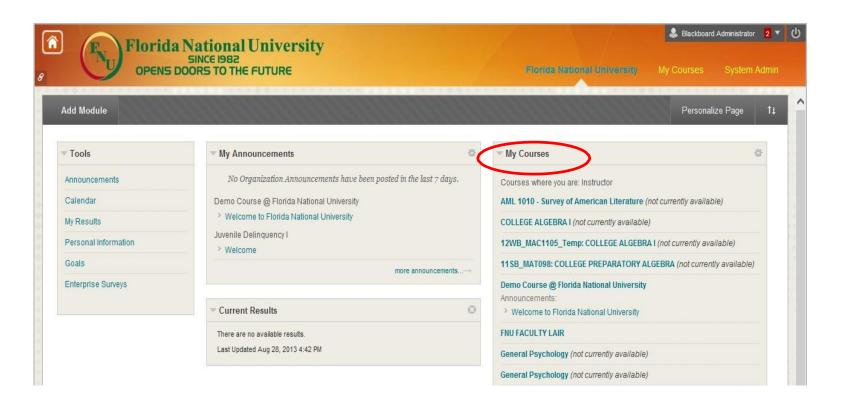


ational niversity Accessing Your Courses

When you log into Blackboard, you are taken to the "Florida National University" tab

The course (s) in which you are enrolled are shown on the right-hand side under "My Courses"

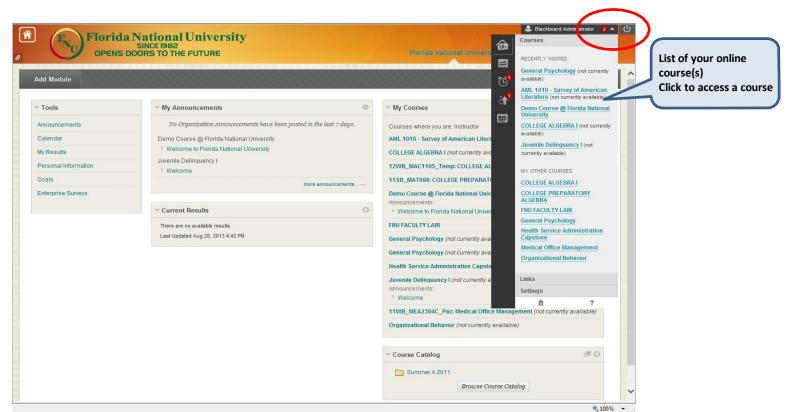




Accessing Your Courses

You can also click on the arrow next to your name to access the "Global Navigation Menu" for a list of your online courses along with more resources

Click on a course name to access the selected course





Accessing Your Courses

Most of the online courses have the same format:

- Announcements
- Syllabus
- Your Instructor
- Lectures, Assignments, Discussion Board, etc.

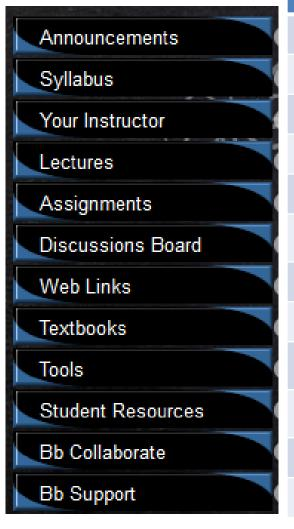
Click on each section to access its content





Accessing Your Courses

Inside your course you will find the following sections:



Section Description

Provides general information about the course

Provides information contained in the syllabus

Provides personal information about your instructor

Provides information about academic subjects

Provides information about your assignments

Contains the forums available to communicate among students and the Instructor: Introduction and Questions & Concerns

Provides information about useful additional material

Provides information about the textbook to be used

Provides information regarding your grades, how to send an email to your instructor (s), and other Blackboard tools

Provide access to a group of sections directly related to your academic life like Blackboard Support, our Library and its services, Academic Advising, Textbook information, etc

Provides access to virtual conference room with instructor and classmates

Provides access to request support on weekends from our Blackboard team