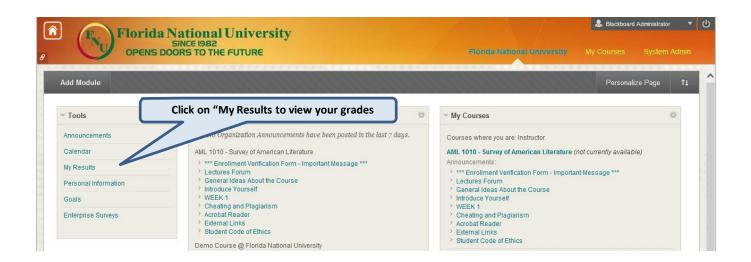


iversity Viewing Your Grades

The "My Results" page shows the status of gradable items, such as: tests, assignments, and discussion posts

- The "My Grades" page may include item names, details, due dates, student and instructor dates of activity, posted grades,
- points possible, and your instructor's feedback about the items
- To access your grades for any of your online courses, click on
- the "My Results" under the "Tools" section



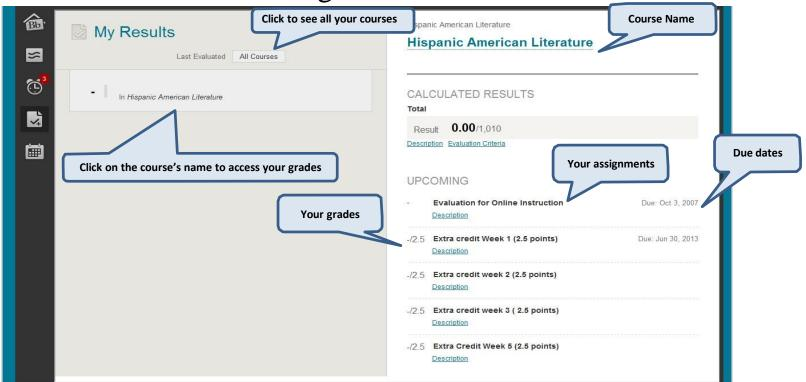


versity Viewing Your Grades

Click on the course's name to access your grades.

All your grades' information appears on the right. It will show all the graded items (assignments, quizzes, midterm and final exam, etc.)

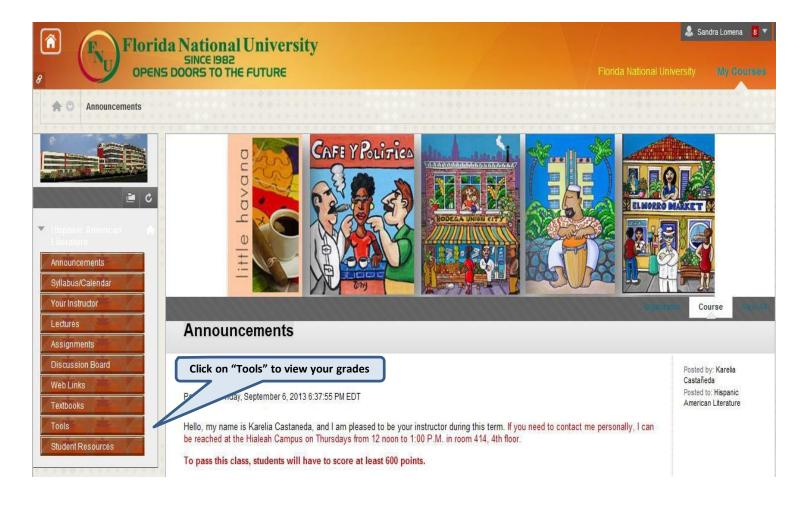
Your submission dates, grades and instructor's feedback.





vicesity Viewing Your Grades

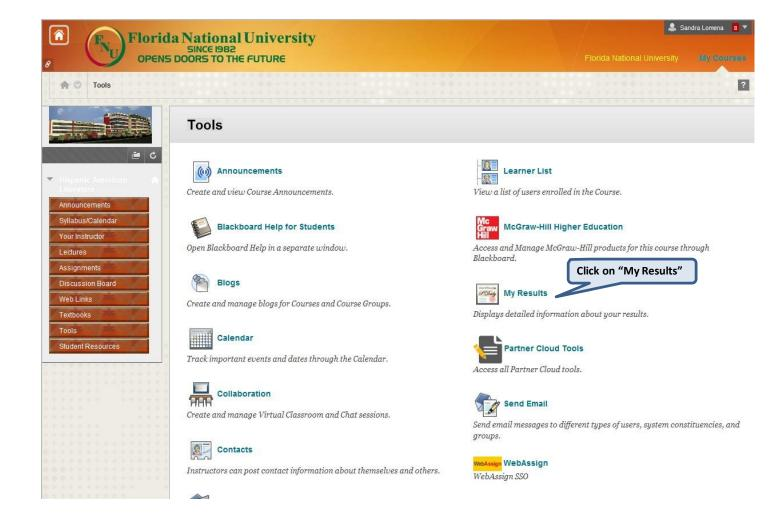
• Another way to view your grades is through your online course, click on the "**Tools**" button in the course menu





lational niversity Viewing Your Grades

Click on "My Results"





Viewing Your Grades

Blackboard's Results Center lists detailed information in spreadsheet format for every test or assignment in your course

